### Flemington Marketplace

325 US HIGHWAY 202 (FLEMINGTON CIRCLE) | FLEMINGTON, NJ 08822









#### **Available Space**

4,129 (former Hallmark) - Space Coming Available!

#### **Property Highlights**

- 239,081 SF community center with 1.9 million annual visits\*
- Target coming soon!
- · Anchored by Kohl's and Aldi.
- Prime location on highly trafficked US 202 near Flemington Circle, which intersects with Route 12 and 31.
- Households within 5 miles of the center are over \$200K for AHHI.
- Easy access, with direct ingress/egress from Route 202.
- Situated on retail corridor and nearby traffic generators like ShopRite, Costco, BJ's Wholesale Club, HomeGoods, Lowe's, Walmart and Home Depot.

#### **Retailers**



### **Average Daily Traffic**

**29,373** Route 202 32,422 Flemington Circle **27.355** Route 31

### **Demographics**

5-mile radius

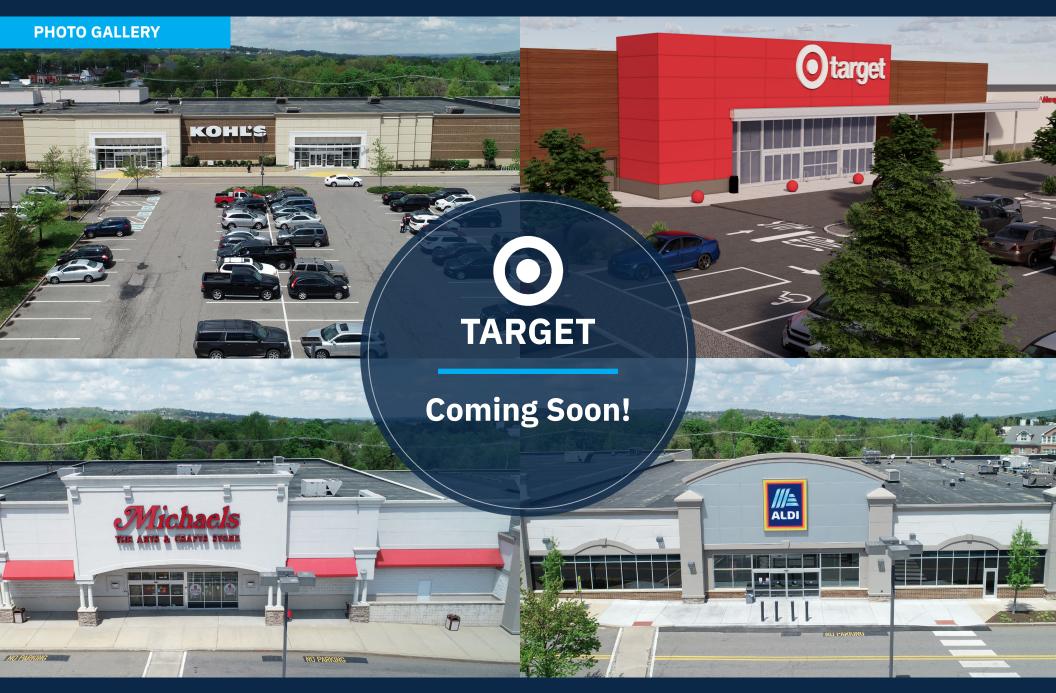






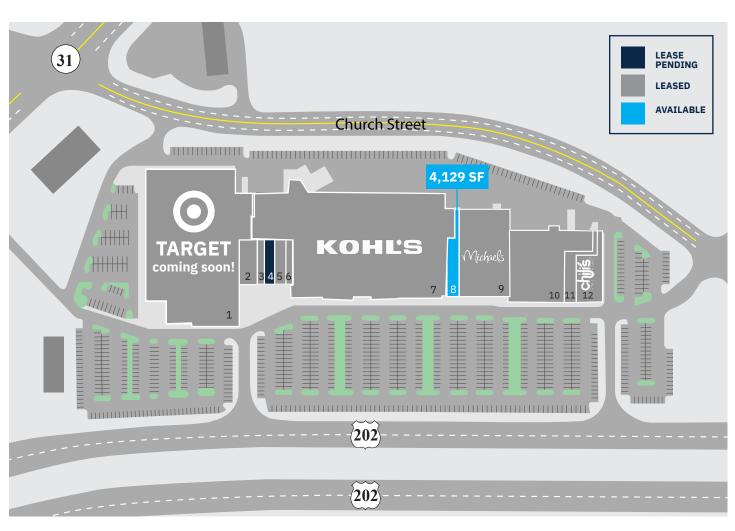
Source: sitesusa.com







**SITE PLAN** 



TENANT ROSTER		SF
1	Target coming soon!	75,525
2	Panera Bread	5,000
3	Nail Imagine Nail Spa	2,030
4	Lease Pending	1,750
5	Poke Cafe	2,375
6	Cold Stone Creamery	2,063
7	Kohl's	89,088
8	Hallmark - coming available	4,129
9	Michaels	24,000
10	ALDI	23,384
11	Verizon Wireless	3,332
12	Chili's	6,170

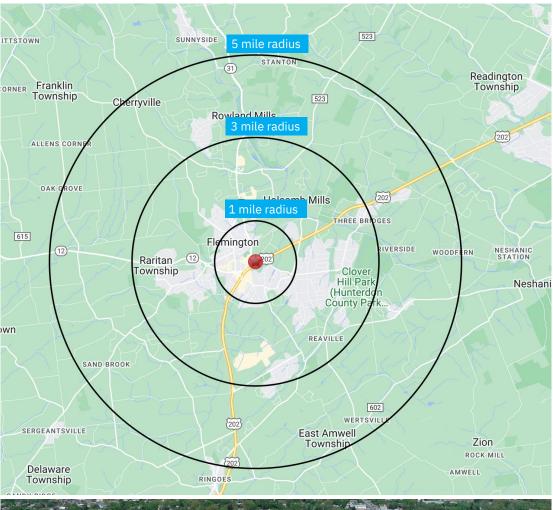


#### **DEMOGRAPHICS**

2010-2020 Census, 2024 Estimates	1 mile radius	3 mile radius	5 mile radius
Population	8,222	25,145	36,943
Households	3,475	9,646	14,022
Average Household Income	\$138,190	\$183,681	\$201,071
Projected Average Household Income (2028)	\$163,662	\$199,922	\$216,517
Median Household Income	\$106,768	\$151,223	\$161,694
Total Businesses	791	1,641	1,891
Total Employees	5,611	14,759	16,385
Daytime Population	6,577	17,253	20,297
Total Annual Household Expenditure	\$310.56 M	\$1.08 B	\$1.69 B
HH Income \$200K or more	661	3,307	5,180
College Degree + (Bachelor Degree or Higher)	3,131	10,960	16,520

Source: sitesusa.com















### **CONTACT EXCLUSIVE AGENT**

### **VANESSA KELTY**

### **Senior Leasing Representative**

t. 908.226.5269 m. 609.972.1385 vkelty@levinmgt.com



#### **Main Office**

975 US Highway 22 North Plainfield, NJ 07060 800.488.0768

levinmgt.com | 70 YEARS