
### Flemington Marketplace

325 US HIGHWAY 202 (FLEMINGTON CIRCLE) | FLEMINGTON, NJ 08822









#### **Available Spaces**

Lease pending on last space

#### **Property Highlights**

Prime Retail Opportunity | Thriving Community Center

**Exciting Developments: Target Coming Soon!** 

239,081 SF community center with 1.9 million annual visits\*

Major Anchors: Kohl's, Aldi, and the highly anticipated arrival of Target

Positioned along **US Route 202,** near **Flemington Circle**, with seamless access to Routes 12 and 31

Affluent Market: Within a 5-mile radius, average household income (AHHI) exceeds \$200K

**Direct ingress/egress from Route 202** ensures high visibility and shopper convenience

**Retail Corridor Powerhouse:** Close proximity to major national retailers including ShopRite, Costco, BJ's Wholesale Club, HomeGoods, Lowe's, Walmart, and Home Depot

**Property Enhancements Underway:** Ongoing upgrades to elevate the shopping experience

**Sustainability-Focused Addition:** EV charging stations to be installed, reinforcing the center's commitment to modern amenities

#### **Retailers**



### **Average Daily Traffic**

**29,373** Route 202 **32,422** Flemington Circle **27,355** Route 31

### **Demographics**

5-mile radius



36,943



14,022 HOUSEHOLDS



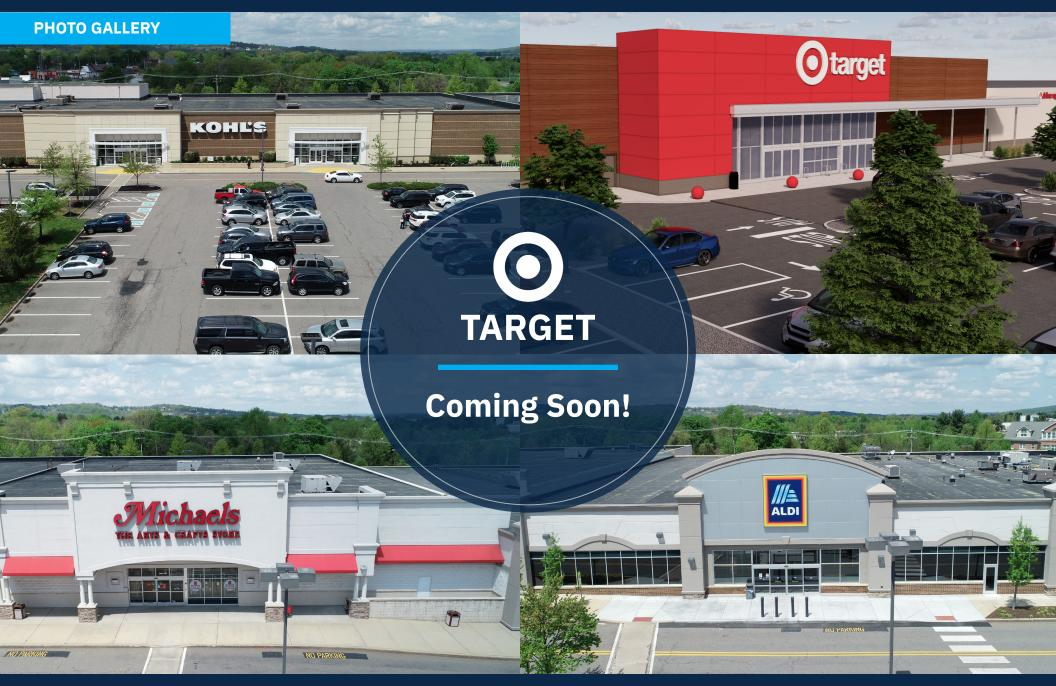
\$201,071



20,297
DAYTIME POPULATION

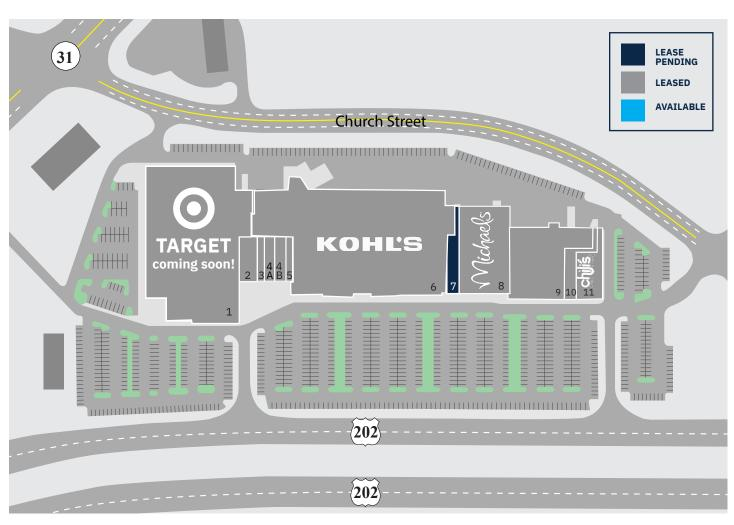
Source: sitesusa.com







**SITE PLAN** 



| TE | NANT ROSTER             | SF     |
|----|-------------------------|--------|
| 1  | Target coming soon!     | 75,525 |
| 2  | Panera Bread            | 5,000  |
| 3  | Nail Imagine Nail Salon | 2,030  |
| 4A | Nothing Bunt Cakes      | 1,750  |
| 4B | Poke Cafe               | 2,375  |
| 5  | Cold Stone Creamery     | 2,063  |
| 6  | Kohl's                  | 89,088 |
| 7  | Lease Pending           | 4,129  |
| 8  | Michael's               | 24,000 |
| 9  | ALDI                    | 23,384 |
| 10 | Verizon Wireless        | 3,332  |
| 11 | Chili's                 | 6,170  |

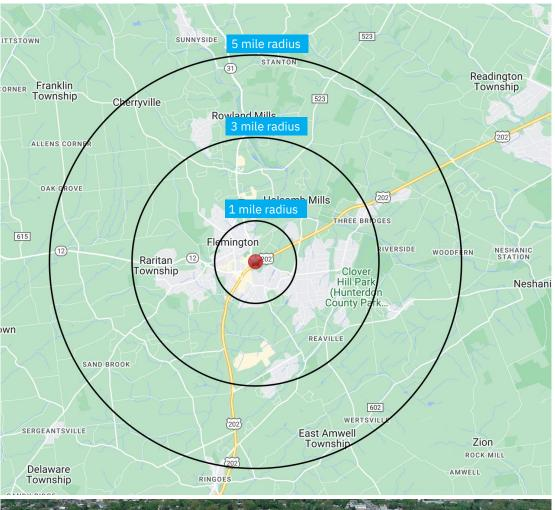


### **DEMOGRAPHICS**

| 2010-2020 Census, 2024 Estimates             | 1 mile<br>radius | 3 mile<br>radius | 5 mile<br>radius |
|--|------------------|------------------|------------------|
| Population                                   | 8,222            | 25,145           | 36,943           |
| Households                                   | 3,475            | 9,646            | 14,022           |
| Average Household Income                     | \$138,190        | \$183,681        | \$201,071        |
| Projected Average Household Income (2028)    | \$163,662        | \$199,922        | \$216,517        |
| Median Household Income                      | \$106,768        | \$151,223        | \$161,694        |
| Total Businesses                             | 791              | 1,641            | 1,891            |
| Total Employees                              | 5,611            | 14,759           | 16,385           |
| Daytime Population                           | 6,577            | 17,253           | 20,297           |
| Total Annual Household Expenditure           | \$310.56 M       | \$1.08 B         | \$1.69 B         |
| HH Income \$200K or more                     | 661              | 3,307            | 5,180            |
| College Degree + (Bachelor Degree or Higher) | 3,131            | 10,960           | 16,520           |

Source: sitesusa.com















### **CONTACT EXCLUSIVE AGENT**

### **VANESSA KELTY**

### **Senior Leasing Representative**

t. 908.226.5269 m. 609.972.1385 vkelty@levinmgt.com



#### **Main Office**

975 US Highway 22 North Plainfield, NJ 07060 800.488.0768

levinmgt.com | 70 YEARS