



For Lease

Available Space: 50,739 SF

Asset Class: 1 Story - freestanding retail

Ceiling Height: 24-33' to metal deck

Dimensions: 207' to 227' (max contiguous)

Parking: 289 spaces available

Prior Tenant: Sports Authority

Lease Type: Triple Net Loading: 2 docks, on grade

Pylon: Yes

Possession Date: Immediate

Property Highlights

- Flagship Opportunity: Join a premier Shopping Center anchored by IKEA®, ranked in the top 1% of furniture and home furnishing retailers for total annual visitors nationwide. (Placer.ai)
- Prime Location: Centrally positioned at the crossroads of Route 4, Route 17, and the Garden State Parkway, the trade area extends beyond the NYC Metro, attracting international travelers and tourists.
- Super-Regional Retail Hub: Neighbored by landmark shopping destinations, with cross-access to Westfield's Garden State Plaza - 14.4M annual visitors (Ranked #1 most visited mall in NJ, #30 nationwide).
- High Visibility: Prominent signage opportunities, including a pylon and facade facing Route 4.

Nearby Retailers



Demographics 5-mile radius



213.866



\$142,616

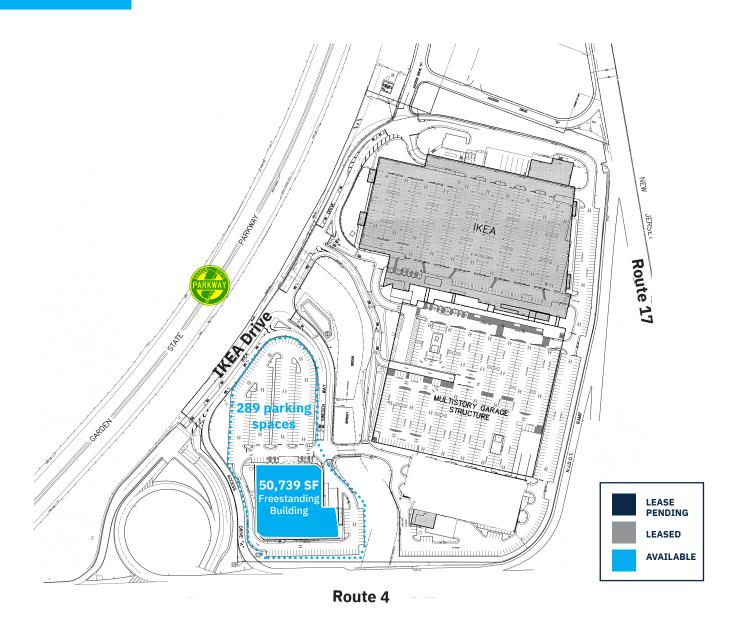


Source: sitesusa.com

50,739 SF FREESTANDING BUILDING FOR LEASE | 200 IKEA DRIVE



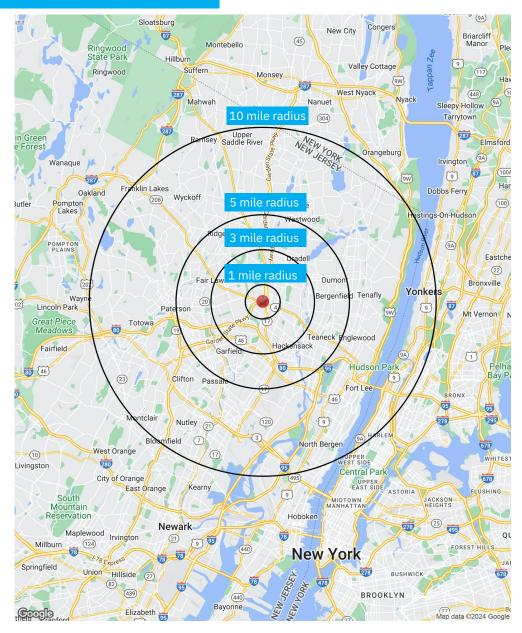
SITE PLAN



50,739 SF FREESTANDING BUILDING FOR LEASE | 200 IKEA DRIVE



DEMOGRAPHICS



1 MILE RADIUS

Population 8,568	Avg. Household Income \$179,771
Households 3,076	Total Businesses 968
Med. Household Income \$119,308	Total Employees 13,108
College Degree (B.A. +) 3,204	Daytime Population 14,341

3 MILE RADIUS

Population 166,692	Avg. Household Income \$157,845
Households 62,889	Total Businesses 8,626
Med. Household Income \$120,841	Total Employees 96,893
College Degree (B.A. +) 58,254	Daytime Population 115,864
Med. Household Income \$120,841	Total Employees 96,893

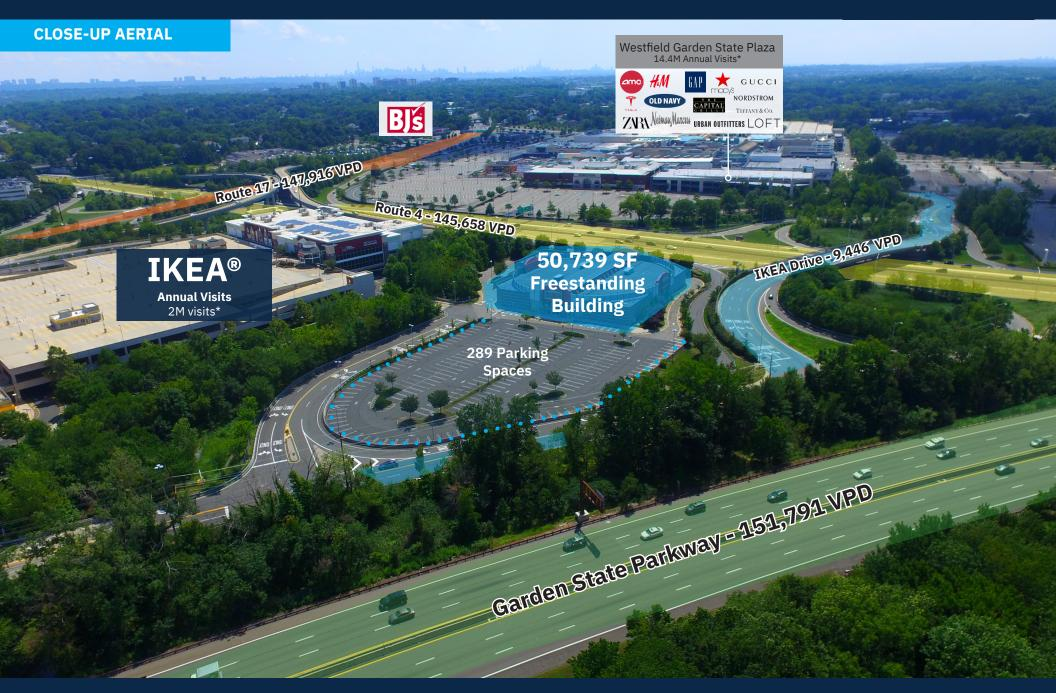
5 MILE RADIUS

Population 609,284	Avg. Household Income \$142,616
Households 213,866	Total Businesses 28,224
Med. Household Income \$110,104	Total Employees 246,456
College Degree (B.A. +) 165,621	Daytime Population 306,386

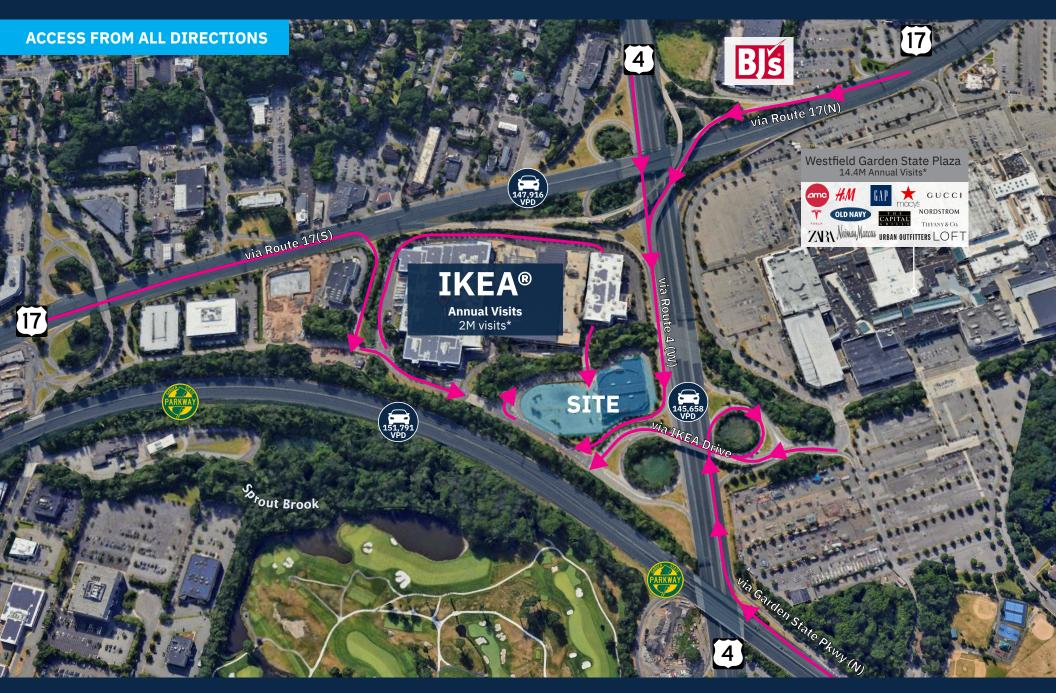
10 MILE RADIUS

Population 2.15 M	Avg. Household Income \$144,754
Households 799,469	Total Businesses 84,885
Med. Household Income \$104,378	Total Employees 765,508
College Degree (B.A. +) 637,474	Daytime Population 1.01 M









50,739 SF FREESTANDING BUILDING FOR LEASE | 200 IKEA DRIVE



PHOTO GALLERY

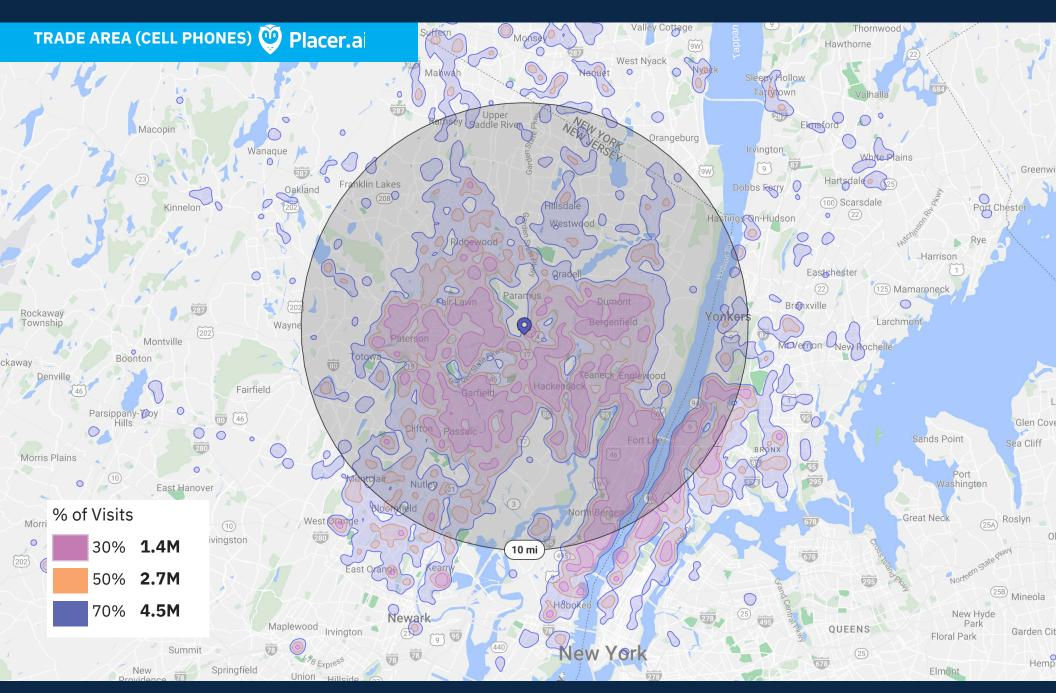
















CONTACT EXCLUSIVE AGENTS

ED VASCONCELLOS

Leasing Representative

t. 908.226.5290 m. 856.912.4863 evasconcellos@levinmgt.com

VANESSA KELTY

Senior Leasing Representative

t. 908.226.5269 m. 609.972.1385 vkelty@levinmgt.com



Main Office

975 US Highway 22 North Plainfield, NJ 07060 800.488.0768

levinmgt.com | 70 YEARS